# AMERICAN ARACHNOLOGY

THE NEWSLETTER OF THE AMERICAN ARACHNOLOGICAL SOCIETY

No. 36



# Update on Journal Schedule

Volume 15, No. 1 was distributed in October. Number 2 is expected before the end of the year, and 15 (3) should follow shortly. Volume 16 (1) will come out near its regularly scheduled time of appearance, and by 16 (2), the Journal should be back on the prescribed publication schedule.

\*\*\*\*\*\*

## Location of Annual Meeting for 1988 and Call for Papers

The 1988 annual meeting will be at New Mexico State University in Las Cruces, New Mexico on June 28-30. The preregistration form and call for papers are enclosed in this newsletter. NOTE: This will be the first and only CALL FOR PAPERS.

Future Society Meeting Locations

Locations for future meetings were announced by the Executive Committee at the Harvard meeting. 1988 - New Mexico State University at \*

Las Cruces, NM

Notecards ------

In this issue:

- 1989 Butler University at Indianapolis, IN in late June (Host - Jim Berry)
- 1990 California Academy of Sciences in San Francisco, CA
- 1991 Ottawa, Canada (Host Charles Dondale) 1992 - Weber State University at Ogden, Utah (Host - Gary Miller)

November 1987

# Election of Officers

At the 1987 annual meeting at Harvard University the results of the spring election were announced.

- President-elect -- George Uetz Treasurer -- Gail Stratton
- Director

-- James Cokendolpher

All of the proposed changes in the By-Laws were passed unanimously. The appointment of Jerry Rovner as Associate Editor of the Journal of Arachnology was announced. \*\*\*\*\*

# SPIDER COURSE

A new spider course will be offered in the summer of 1988 at the Highlands Biological Station, Highlands, North Carolina.

The course will be taught by Fred Coyle and Bill Shear and will be 10 days in length. While dates are yet to be firmly settled, it will probably take place The course will emphasize behavior, 18-28 July. ecology, and systematics of spiders and will be particularly aimed at advanced undergraduate students and beginning graduate students who may be interested in research topics involving spiders. We aim to \_provide\_the\_background\_in\_spider\_biology\_needed-inorder to intelligently select and develop research problems in all aspects of field and laboratory studies with spiders.

We also welcome the interest of nonprofessionals who want to learn more about spider natural history.

Credit of 3 graduate or undergraduate hours will be awarded through Western Carolina University.

If you are interested, contact Dr. Fred Coyle, Department of Biology, Western Carolina University, You will be posted as plans Cullowhee, NC 28723. develop.

Tribute to Herb Levi - - - - -11th International Congress - - - - - -2 Nomenclature Commission Nominations - - - -Nomenclature Notice -------3-13Advance Registration Form /Info. - - - - Centerfold Group Photo and Legend - - - - - - - - - -

AMERICAN ARACHNOLOGY is the newsletter of the American Arachnological Society and is sent only to society members. For information on membership, write: Dr. Norman I. Platnick, Membership Secretary, American Arachnological Society, Department of Entomology, The American Museum of Natural History, Central Park West at 79th Street, New York, NY 10024, USA. Members of the Society also receive the JOURNAL OF ARACHNOLOGY.

Submission of items for AMERICAN ARACHNOLOGY or other correspondence concerning the newsletter should be directed to the editor, Dr. James W. Berry, Department of Biology, Butler University, Indianapolis, Indiaña 46208, USA. Deadline for receipt for material for the fall issue of the newsletter is 24 September and for the spring issue, 24 March March.

#### New From the Society.

Notecards featuring an engraving by Hans Weiditz depicting an early Renaissance spider and scene can be purchased from the Society. The engraving was used to illustrate the 1582 edition of Pliny's <u>Historia Mundi</u> <u>Naturalis</u>. The cards measuring approximately 6 x 8 inches, with the design printed in deep maroon on an off-white card, are for sale (with envelopes) in packs of 10 at \$5.50 per pack. Send checks payable to the American Arachnology Society to Jon Reiskind, Department of Zoology, v University of Florida, Gainesville, FL 32611. Allow 6-8 weeks for delivery.

Jon Reiskind is also directing the distribution and printing of Vince Roth's checklist, <u>Linyphildae of</u> <u>'America North of Mexico</u>. The price for the 64 page checklist is \$5 prepaid, \$6 if billed. The checklist is being handled under the same conditions that currently govern the <u>Guide to Spider Genera</u>. This will entail an expense to the AAS of about \$300 which is, expected to be recouped in sales. The <u>Guide to Spider</u> <u>Genera</u> has become a major money-maker for the Society, and Vince is much to be thanked.

# 1987 AAS Meeting T-shirts

white printing on red 50% cotton, 50% polyester sizes S, M, L, XL

If you want a T-shirt from the meetings, Send \$8 by December 1 +\$1.50 for shipping (UPS) and indicate the size you want. Checks-should-be-made-out-to-Herb\_Levi-(MCZ, 26 Oxford Street, Cambridge, MA 02138). Shirts will be shipped by December 15.

## Official Lists and Indexes of names and Works in Zoology

A revised and updated edition of the Official Lists and Indexes of Names and Works in Zoology has now been published. For the first time all the names and works on which the International Commission on Zoological Nomenclature has ruled since it was set up in 1895 are brought together in a single volume. Entries are arranged in four sections giving in alphabetical order the family-group names, generic names, specific names and titles of works which have been placed on the Official Lists or the Official Indexes. There are. about 9,900 entries of which 134 are for works. In addition, there is a full systematic index and a reference to all relevant Opinions and Directions. The volume is 366 pages, size A4, casebound. Copies can be ordered from The International Trust for Zoological Nomenclature, c/o British Museum (Natural History), Cromwell Road, London SW7 5BD, U.K. Price £60 or \$110, or The American Association for Zoological Nomenclature, c/o NHB Stop 163, National Museum of Natural History, Washington, D.C. 20560, U.S.A. Price \$110 (\$100 to members of A.A.Z.N.)

#### \*\*\*\*\*\*

#### Tribute to Dr. Herb Levi

е 5

On the Boston Harbor cruise following the Harvard meetings, Dr. Levi's students presented him with a plaque which read:

## In appreciation

## to

Herbert W. Levi On the occasion of our homecoming to the Museum of Comparative Zoology we, your current and former graduate students, present this plaque with deepest gratitude for your support and your example as our teacher and for your dedication to science. and contributions to Arachnology.

#### \*\*\*\*

#### Checklist of Panamanian Spiders

After a first announcement during 'the IX-International Congress of Arachnology 1983 in Panama, we can now present a first draft of a preliminary check list of the spider fauna of Panama. It comprises more than 1300 species and is based on a large series of our own collections and records in more than 150 publications. This list is the result of a joint effort of Bruce Cutler (St. Paul), Stefan Heimer (Dresden) and other arachnologists who sent us records of specimens. Before the final publication we want to give interested arachnologists the opportunity to give comments and additions to our list. For a copy of this paper please write to Wolfgang Nentwig, Department of Zoology, University of Regensburg, D-8400 Regensburg, Federal Republic of Germany.

Wolfgang Nentwig

## 11th International Congress - 1989

\*\*\*\*\*\*

The llth International Congress of Arachnology will be held at Turku, Finland on 7 - 12 August 1989. The Zoological Museum of the University of Finland will be the host. In addition to lectures, papers, posters, and films, there will be field trips to the southwest Finnish archipelago and to Lapland. If you are are interested in attending, you should contact The Secretary, llth International Congress of Arachnology, Zoological Museum, University of Turku, SF - 20500 Turku, Finland immediately.

#### \*\*\*\*\*\*\*

## Call for Nominations for New Members of the International Commission on Zoological Nomenclature

The Commission invites nominations, by any person or institution, of candidates for membership. Members of the Commission must be scientists, irrespective of nationality, with a distinguished record in any branch, of zoology, who are known to have an interest in zoological nomenclature. Nominations, giving dates of birth, nationality and qualifications of the candidate should be sent by 31 March 1988 to: The Executive Secretary, International Commission on Zoological Nomenclature, c/o British Museum (Natural History), Cromwell Road, London SW7 5BD, U.K.

# ABSTRACTS OF PAPERS PRESENTED AT THE 1987 ANNUAL MEETING HARVARD UNIVERSITY

Abstracts for the Spider Silk Symposium will be printed in the Spring issue of the newsletter.

# A revision of the genus Islandiana.

AITCHISON, C.W. 614 PATRICIA AVENUE WINNIPEG, MANITOBA R3T-3A6 CANADA

In 1965 Ivie published the last taxonomic paper on the genus <u>Islandiana</u>, covering 13 species and describing 8 new species. An examination of specimens from three North American museums has now increased the number of species to 20. Some of the past taxonomic problems in this genus are now clarified by geographic distribution and different ecological preferences.

#### \*\*\*\*\*\*\*

Group selection and female-biased sex ratios in social spiders.

AVILES, LETICIA MUSEUM OF COMPARATIVE ZOOLOGY HARVARD UNIVERSITY

Highly female blased sex ratios are a common feature of the T5 species of spiders that can be singled out as guasisocial for exhibiting communal brood care, non-overlapping generations and lack of reproductive castes. This violation of Fisher's principle can be viewed as the result of selection on the colonies as units due to their permanent sociality, isolation and proliferation from a single parental source. Pilot computer runs of a model of polygenic inheritance that simulates this population structure show that differential proliferation of colonies resulting from sex-ratio-correlated growth rate and size differences can effectively counteract the action of fisherian selection within the groups under a range of within and between colony genetic variances.

#### \*\*\*\*\*\*\*\*

Correlation of fat catabolism with molting in spiders.

# AYYAGARI, RAO

LINDENWOOD COLLEGE, ST. CHARLES, MISSOURI, 63301

Correlation of fat catabolism with molting in spiders. The question of stored fat as the major source of energy during the considerable period of inactivity immediately after molting was examined in Frontinella pyramitella spiders. Earlier workers showed the presence of large number of fat droplets in spider hemolymph and that the enzyme glycerol-3-phosphate dehydrogenase (GPDH) plays a key role in the degradation of these stored fats. In the present study the levels of GPDH were assayed in spiders before and after molting. Large numbers of spiders were raised in petri dishes and spiders which molted were collected and the legs were detached to collect the hemolymph in capillary tubes. Enzyme assay was performed according to the method of Prestwich and Ing(Comp. Biochem. & Physiol., 72B, 295-302, 1982). Preliminary results' show an increase in GPDH levels in spiders which molted, thus suggesting a correlation between molting and higher rate of fat catabolism. (paper not presented)

## The spider genus Cybaeota (Araneae:Agelenidae).

BENNETT, ROBERT G. DEPT. OF ENVIRONMENTAL BIOLOGY UNIVERSITY OF GUELPH GUELPH, Ontario NIG 2W1 CANADA

3

<u>Cybaeota</u> Chamberlin and Ivie, 1933 (a genus of small, poorly known, Nearctic, woodland spiders) is revised to include four species: <u>C. concolor</u>, <u>C. munda</u>, and <u>C.</u> <u>shasta</u> of Chamberlin and Ivie, 1937 and the type species <u>C. calcarata</u> (Emerton, 1911). <u>Cybaeota nana</u> Chamberlin and Ivie, 1937 is <u>synonymized under <u>C.</u> <u>concolor</u>. <u>Cybaeota</u> vancouverana and <u>C. wasatchensis</u> (both of Chamberlin and Ivie, 1937) are <u>synonymized</u> under <u>C. shasta</u>. The relationship of <u>Cybaeota</u> to other Cybaeinae is discussed.</u>

#### \*\*\*\*\*

Biogeography of Pacific Island spiders: a progress report.

BERRY, JIM, BUTLER UNIVERSITY, INDIANAPOLIS, IN BEATTY, JOE, SOUTHERN ILLINOIS UNIVERSITY, CARBONDALE, IL

We have collected about 400 species of spiders from the Caroline, Marshall, Samoa, Marquesas, Society, Cook and Fiji Island groups. The fauna, largely derived from the Asian, Indo-Malaysian and New Guinean regions, decreases with increasing distance from the source areas, decreasing island size, and with decreasing rainfall. Some families are rare (e.g., Oxyopidae, Thomisidae and Gnaphosidae), while others are abundant (e.g., Oonopidae, Theridiidae and Salticidae). Many of the 400 species are pan-tropical and are common throughout the islands, while others are apparently restricted to a single island or island group. For example, of the 40 species of salticids collected, over half were taken on only one or two islands, while others were so widespread as to be almost ubiquitous.

#### \*\*\*\*\*\*\*\*

Meteorological aspects of ballooning spiders.

BISHOP, LESLIE Graduate Program in Ecology University of Tennessee Knoxville, TN 37919

-<sup>\*</sup> 3

The aerial dispersal of organisms is purported to be important to the recolonization of disturbed habitats. Many spiders balloon by silken threads on wind currents for long distances, and thus disperse to new habitats. To estimate the distances that spiders are able to aerially disperse, it is necessary to know the meteorological conditions associated with ballooning. For six weeks in the fall and spring, I collected airborne spiders daily from sticky traps extended from a 45 m tower at five heights throughout the forest data collected Climatological were canopy. continuously from the tower during the study. Preliminary results indicate that spider numbers are negatively correlated with wind speed. The highest percentage of spiders collected was at 22m, immediately above the forest canopy. Results will be discussed in terms of the potential of spiders as colonizers of disturbed habitats.

The influence of spatial and temporal variation in prey availability on the behavior of <u>Argiope keyserlingi.</u>

BRADLEY, RICHARD DEPARTMENT OF BIOLOGY, CALIFORNIA ST. UNIV. LONG BEACH LONG BEACH, CA 90840

Abundance and spatial distribution of aerial arthropods were analyzed for potential prey of <u>A. keyserlingi</u> near Sydney, NSW Australia between 1983 and 1986. These data were compared to census data on the spiders from sixteen 15 m x 15 m field plots.

Food supplementation experiments were conducted on adult female spiders in the field and subsequent movement, survival and fecundity were assessed. Feeding experiments were conducted in the laboratory where growth and fecundity were also measured.

The results of this work indicate that supplemental food does influence the behavior and fecundity of <u>A</u>. <u>keyserlingi</u>. There is evidence that prey distribution is unpredictable in time and space and that neither the activity patterns nor density of the spiders track fluctuations in prey abundance.

#### \*\*\*\*\*\*\*

The recognition of species in the Lycosa <u>helluo</u> group (Araneae: Lycosidae).

Separation of closely related species in the Lycosidae has been classically dependent upon the comparison of female epigyna and male palpi to determine status. Whereas color patterns and bodily proportions of related species may offer little to distinguish them, characteristics of the male and female genitalia often provide reliable taxonomic differences. Once differences in the female epigyna or the male palpi are discovered, other differences in details of morphology or coloration often appear. Less often, species recognition occurs by noting differences in habitat preference or reproductive behavior between populations that differ little, if at all, in genitalic structure. Examples of this kind provide a difficult challenge for the taxonomist.

Within the Lycosa helluo group there are several species that show almost no consistent differences in genitalic structure. There do seem to be differences in color patterns, but these are not always clear cut A comparison of the means of morphological either. features (such as body size) indicates differences between certain of these species. One problem in the helluo group is that several of these species are widespread geographically yet show little range overlap. [Are they different species or do they simply represent geographic variants?] Another problem arises with specimens collected from the same geographic area at the same time of year which exhibit a wide range of sizes. [Do these specimens represent a highly variable species, or do some represent a cryptic species?] Field investigations involving close attention to specific habitats, and laboratory studies involving observations of courtship and the collection of life history data may provide important clues to the evolutionary status of these species in the <u>helluo</u> group.

Distributional ecology of two <u>Geolycosa</u> species in Florida.

CARREL, JAMES E., HASKINS, MARY F., AND YANG, ZHAOFEN. UNIVERSITY OF MISSOURI-COLUMBIA DIVISION OF BIOLOGICAL SCIENCES, 209 TUCKER HALL, COLUMBIA, MISSOURI 65211

We wished to describe the spatial distribution and microhabitat characteristics of two Geolycosa species that are endemic and sympatric at the Archbold Biological Station in south-central Florida. Preliminary studies in a 30 x 50 m plot in an old firelane showed generally that <u>G</u> micanopy is present in areas with moderate litter cover on the ground. whereas G. xera archboldi, a rare species only known from the Station and its vicinity, is present in barren sand free of litter. In addition, burrow openings, as mapped to 0,1 m, are aggregated across the landscape even when litter abundance is considered. We tested these generalizations by repeating this study in a 30 x50 m plot located in a scrubby flatwoods undisturbed by human activity for several decades except for two controlled burns, the last having occurred in 1985. We obtained results similar to those in the first study even though spider densities in the scrubby flatwoods plot were five time greater than in the firelane. We conclude that these <u>Geolycosa</u> species are spatially segregated from each other in largely monospecific aggregations. This may occur as the result of each species having well defined habitat preferences.

Availability of sperm and male <u>Nephila</u> reproduction.

7 TE

\*\*\*\*\*\*\*

CHRISTENSON, TERRY DEPARTMENT OF PSYCHOLOGY TULANE UNIVERSITY NEW ORLEANS, LA 70118

A critical determinant of male reproductive success is the time course of spermatogenesis and availability of sperm. Spermatogenesis in spiders is known to occur in the antipenultimate and penultimate instars. However, less is known about sperm production after maturation when the male is sexually active and potentially depleting his stores.

I assessed sperm availability in male Nephila clavipes by allowing marked individuals to have successive access to two or three sexually receptive females. 13 males were added to the cages of individually-housed females approaching their final molt and mating was observed. Males were removed and females sacrificed to check for sperm. Males were then added to a second female about to molt and the process repeated. Ten males were sacrificed after removal from the second female to check for sperm. Three males were added to a third receptive female and sacrificed after the female's molt. All of the first females' and none of the second or third females' storage sacs contained sperm. None of the males' palps contained sperm. Some males were sacrificed long after the expected longevity of a male held even under captive, relatively protected conditions. Thus, I conclude that male N. clavipes deplete their sperm stores after mating with one female at the time of her final molt.

Such depletion precludes the male from inseminating more than one female. Depletion is discussed in terms of high male mortality when moving between female webs, intense inter-male competition, and a sperm precedence priority pattern noted in this species.

-

a.

Mate choice by female golden orb-weavers (<u>Nephila</u> clavipes).

COHN, JEFFREY AND CHRISTENSON, T.E. DEPARTMENT OF PSYCHOLOGY TULANE UNIVERSITY NEW ORLEANS, LA 70118

Research on intersexual selection in orb-weaving spiders has been sparse. Females might choose mates prior to copulation when males are competing for position on the female's web, during copulation, or in the form of sperm uptake or utilization. In this paper we examine sexual selection by observing the behavior of virgin female <u>Nephila clavipes</u> prior to and at their final molt, or two weeks postmolt.

Analysis of census data gathered on marked, unrestrained animals indicates that there might not be pre-copulatory selection of mates by females. Small males were as successful as large males in copulating and just prior to their final molt females did not appear to be differentially aggressive toward smaller males.

Observations of captive subjects indicated that females do not appear to monitor gross physical characteristics of the male during copulation. Smaller and larger males mated with about equal frequency and males with four legs (who could theoretically be at a disadvantage during courtship mated with about equal frequency as those with 7 or 8 legs. Examination of sperm storage sacs indicated that all females save two with four-legged males had taken-up-sperm. Mating had been observed in one of these two cases. Thus, there is no strong evidence in these pilot data indicating that sexual selection operates at this time. However, after sperm transfer, females were more likely to catch and eat four-legged males than those with 7 or 8 legs.

Our pilot data reveal no compelling evidence of female sexual selection in <u>Nephila</u>. In light of the intense intrasexual selection of males, perhaps mate choice by female <u>Nephila</u> is not beneficial. However, a more detailed analysis, particularly of numbers of sperm actually taken up and then utilized, is clearly needed.

#### \*\*\*\*\*\*

Patterns of variation, taxonomic hypotheses and research opportunities in <u>Euagrus</u> (Araneae, Dipluridae).

COYLE, FREDERICK A. DEPARTMENT OF BIOLOGY WESTERN CAROLINA UNIVERSITY, CULLOWHEE, NC 28723

A taxonomic revision of the North and Central American funnel-web mygalomorph genus Euagrus is now complete. The present paper, based upon that revision, describes some of the observed patterns of variation (intraindividual, intrapopulation, and geographic) in Euagrus morphology, examines how these patterns have been used to formulate and test hypotheses about the presence or absence of intrinsic reproductive isolation populations, and describes research between opportunities that now exist as a result of the These opportunities include 1) testing revision. Eberhard's hypothesis that sexual selection by female choice drives the evolution of mating claspers, 2) estimating the rates of evolution of reproductive isolating mechanisms, and 3) examining the effect of natural selection in cave environments.

\*\*\*\*\*\*\*

A study of disturbance behaviors in <u>Uloborus glômosus</u> as possible predator avoidance strategies.

CUSHING, PAULA E. VIRGINIA TECH BLACKSBURG, VA 24061

The horizontal orb-weaving spider, <u>Uloborus glomosus</u>, reacts to disturbance by showing one of several distinct responses: shaking the web; jumping from the web and hanging from a silk dragline; moving to the edge of the web; or showing no response. I conducted surveys to study the disturbance behaviors shown by adult (6th instar females) and juvenile (3rd, 4th, and 5th instar) spiders. I also reared spiders in the lab from hatching through maturity to determine if there was a developmental pattern in the expression of these behaviors.

Survey and developmental data show that: 1) 2nd instar (newly hatched) spiderlings never exhibit the shaking response; 2) adult females with eggsacs in the web tend to show no response (they remain with their eggsacs) 3) adults and juveniles in the field commonly showed the jumping behavior, whereas it was rarely observed in lab-reared spiders. These results suggest that there may be both developmental and environmental factors involved in the manifestation of the disturbance behaviors.

\*\*\*\*\*\*\*

Aspects of prey capture behavior of jumping spiders.

EDWARDS, G.B. FLORIDA STATE COLLECTION OF ARTHROPODS DIVISION OF PLANT INDUSTRY (ENTOMOLOGY) P.O. BOX 1269, GAINESVILLE, FL 32608

Adult <u>Phidippus</u> spp. can distinguish between different types of prey and use different attack strategies depending on, in order of apparent importance, prey motility and prey shape. Slower moving prey (moth larvae) were attacked at a more leisurely pace and at a closer distance than were faster moving prey (house A subsequent experiment using Plexippus flies). paykulli showed that these jumping spiders could distinguish between alate and non-alate ants. The P. paykulli paykulli generally would attack alates but avoid non-alates; the spiders could be enticed into attacking non-alates by gluing a false wing to the thorax of the ant. A third experiment with naive Phidippus regius spiderlings showed that: 1) spiderlings would generally attack any appropriate-sized prey offered, 2) spiderlings attacked similar prey differently, depending on whether or not wings were present (apparently an inate behavior), and 3) spiderlings learned to leave dangerous prey alone at least for a few days.

#### \*\*\*\*\*\*\*

Evidence for heterochrony as an innovator of macroevolutionary novelty in arachnids.

FIRSTMAN, BRUCE BIOLOGICAL SCIENCES CALIFORNIA STATE POLYTECHNIC UNIVERSITY POMONA, CA 91768

Certain facts of developmental anatomy in extant merostomes and arachnids uphold a theory that a change in developmental timing (i.e., heterochrony) has produced the macroevolutionary novelty that is synapomorphic for the clade of arachnids that possesses book lungs (i.e., the clade Pulmonata). This clade

(continued)

includes the orders Scorpionida, Uropygida, Schizomida, Amblypygida and Araneida. The theory is here endorsed that this group of arachnid orders forms a natural monophyletic assemblage.

A "thoracic sinus" arterial morphology exists in the adults of all pulmonate arachnids, and this same morphology is traversed as a transient stage in the cardiovascular development of the merostome, <u>Limulus</u>. This coincidence of developmental homology is here interpreted as neoteny, since it is probably that the cardiovascular development of <u>Limulus</u> is representative of that of the extinct eurypterid ancestors of pulmonate arachnids. Neoteny is one of the two kinds of paedomorphosis, and paedomorphosis is here regarded as an example of heterochrony.

Moreover, the adult periganglionic arterial morphology of <u>Limulus</u> exists in a homologous condition in the adults of all the apulmonate orders of arachnids (i.e., those which lack book lungs). It is here propounded that a physiological contingency not yet understood makes the periganglionic arterial morphology unnecessary in the presence of book lungs. An idea is proposed that a single regulatory gene mutation was solely responsible for stopping short the arterial development, thus creating the adult "thoracic sinus" arterial morphology in the immediate ancestors of pulmonate arachnids. Furthermore, it is postulated that this neotenous retardation of arterial development was a preadaptation to the terrestrial requirement of breathing out of water by means of book lungs.

đ.

#### \*\*\*\*\*

Cooperative predation and optimal group size in <u>Mallos</u> gregalis.

FRITZF DEBORAH-M. AND-UETZF GEORGE W. UNIVERSITY OF CINCINNATI, DEPARTMENT OF BIOLOGICAL SCIENCES CINCINNATI, OHIO 45221

Feeding experiments were conducted in order to investigate the dynamics of cooperative prey capture and feeding in the social spider, <u>Mallos gregalis</u>. The amount of time required to detect a prey item was found to be negatively correlated with group size and a significant negative correlation was found between the time required to subdue the prey and the number of spiders attacking. In addition, there is a positive correlation between the number of spiders attacking and the size of the group. Hence, one of the advantages conferred upon these spiders by the cooperative nature of their prey capture may be a reduction in the amount of time required to detect & subdue potential prey. Amount of biomass extracted/spider was calculated for both solitary individuals and spiders feeding in groups. These data were used to predict an optimal feeding group size of 4-5 individuals. This prediction is consistent with the sizes of feeding groups observed in this and previous studies.

## \*\*\*\*\*

A review of the African trap-door spiders of the family <u>Migidae</u> (Araneae; Mygalomorph).

GRISWOLD, CHARLES E. ENTOMOLOGY DEPARTMENT AMERICAN MUSEUM OF NATURAL HISTORY CENTRAL PARK WEST AT 79th ST. NEW YORK, NY 10024

The African members of the family Migidae, consisting of two genera, are reviewed. <u>Poecilomigas</u> Simon, consisting of 3 species, is an arboreal group restricted to the forests and wooded areas of the eastern part of the continent. It is a member of the subfamily Miginae, and shows affinities to taxa from Australia, New Zealand, and New Caledonia. <u>Moquridgea</u> O. P. Cambridge, a member of the subfamily Paramiginae, includes 31 species. Its sister-group, <u>Micromesonma</u>, as well as the other Paramiginae, occur in Madagascar. <u>Moquridgea</u> is divided into 4 clades, 2 of which are widespread in Africa and certain surrounding islands, and two of which are restricted to, and highly differentiated in, southern Africa. A cladogram for <u>Moquridgea</u> is proposed; and the affinities, geography, and natural history of each genus are discussed. (paper not presented)

# \*\*\*\*\*

Natural history of a funnel-web building wolf spider.

HASKINS, MARY F., CARREL, JAMES E., AND YANG, ZHAOFEN UNIVERSITY OF MISSOURI-COLUMBIA DIVISION OF BIOLOGICAL SCIENCES, 209 TUCKER HALL COLUMBIA, MISSOURI 65211

Sossipus placidus and its congeners are unusual among wolf spiders (Lycosidae) in North America in that they build funnel-webs for prey capture and other functions much as agelenids do. Furthermore, <u>S. placidus</u> is classified by the State of Florida as an endangered species because until 1986 only approximately twelve specimens had ever been collected. All came from native scrubby habitats at or near the Archbold Biological Station in south-central Florida, a region which is suffering rapid destruction of native habitats as citrus groves and retirement communities are developed. In-February 1987 we located nine individual spiders of this species on the property of the Archbold Biological Station. We described the size of each spider's web, the vegetation in the vicinity of each web, and the diameter of each spider's burrow. Subsequently we collected the spiders and made plaster casts of their burrows. Individual spiders were weighed and body measurements were recorded. Two subadult males in March 1987 molted to adulthood, making these specimens among the first sexually mature males ever recorded. We currently are studying the burrowing behavior of spiders under laboratory conditions to verify the architecture of their burrows found in the field.

Thermoregulation in Metepeira: some initial data.

HIEBER, CRAIG S. ST. ANSELM COLLEGE DEPARTMENT OF BIOLOGY MANCHESTER, NH 03102

Here I present information on the thermoregulatory behavior of <u>Metepeira</u> <u>spinipes</u> and <u>Metepeira</u> <u>incrassata</u>. Data is presented on the thermal climate of <u>M. spinipes</u>, the behavioral tactics used by both species to control thermal load, and the upper critical temperatures for both species as determined in the laboratory. These data are compared to existing data for other orb-weavers and are discussed with regard to habitat and the evolution of coloniality.

Preliminary investigation of mixed-species groups of spiders in tropical Mexico.

HODGE, MAGGIE UNIVERSITY OF CINCINNATI DEPARTMENT OF BIOLOGICAL SCIENCES, M.L. #6 CINCINNATI, OHIO 45221

Although relatively unstudied, mixed-species groups of web-building spiders have often been observed. This (continued)

•

6

(continued from preceding page) study examines associations between normally solitary spider species and web colonies of a communal orb weaving spider, Metepeira incrassata F.O. Pickard Cambridge, and examine in detail the relationship between Metepeira and its most frequent associate, <u>Nephila clavipes</u> (L.) (Araneae: Araneidae). During July through September 1986, research was initiated with respect to three specific objectives: (1) to verify, through quantitive means, whether these associations are random or occur with an ecologically significant pattern; (2) to determine the mechanisms of formation and maintenance of the associations through observation and experimental manipulation; (3) to determine the nature of the Metepeira-Nephila association and test hypotheses concerning the costs and benefits to each species of living in a mixed-species group. The pattern of association was found to be significantly different from random association. Of the benefits investigated, it was found that Nephila associated with Metepeira consumed far greater biomass per individual than did solitary Other relevant observations are individuals. discussed.

#### \*\*\*\*\*\*

New interest in neuroactive spider toxins as research and therapeutic tools.

JACKSON, HUNTER AND T.N. PARKS DEPARTMENT OF ANATOMY UNIVERSITY OF UTAH SCHOOL OF MEDICINE SALT LAKE CITY, UTAH -84132

The neuroactive properties of certain spider venoms (e.g., black widow spider venom) have been known for some time. Over the last few years, however, spider venoms have come under increasing scrutiny as a source of other neuroactive compounds. In particular, the paralytic action of many venoms on insects, which use glutamate as a neuromuscular transmitter, has suggested that spider venoms may be a source of excitatory amino acid antagonists. Usherwood and collegues, among others, have demonstrated that several Araneid spider venoms contain toxins that produce specific, postsynaptic blockade of glutamatergic transmission in insects. We have found that these venoms produce similar effects in the vertebrate CNS although apparently by a somewhat different mechanism.

In addition, recent work has revealed number of spider toxins that act on Ca channels. Two of these are contained in venom from the funnel-web spider <u>Agelenopsis</u> <u>aperta</u>. The larger of the two toxins produces long-lasting blockade of vertebrate CNS Ca channels. The smaller produces a readily reversible block ade and is effective on vertebrate neuronal and cardiac Ca channels.

The discovery of these two classes of neuroactive toxins in spider venoms has created considerable interest in spider venoms on the part of workers in diverse areas. Much of this interest stems from potential therapeutic applications of excitatory amino acid antagonists and Ca channel blockers as well as their possible usefulness to the agrichemical industry. It seems likely, then, that the next few years will be a period of unusual activity in the field of spider venom toxinology.

\*\*\*\*\*\*\*

"Species groups, sibling species and parallel origin of «social behavior in <u>Stegodyphus</u> (Araneae:Eresidae).

KRAUS, OTTO AND KRAUS, MARGARETE ZOOLOGISCHES INSTITUT UND ZOOLOGISCHES MUSEUM UNIVERSITAT HAMBURG MARTIN-LUTHER-KING-PLATZ # D-2000 HAMBURG 13 FEDERAL REPUBLIC OF GERMANY

2.

Studies on the biology of social spiders of the genus Stegodyphus have been hampered by unsolved taxonomic problems. The introduction of too many specific names (38) may in part be explained by an unusual variation in size and colouration not sufficiently recognized by previous authors.

Our study of extensive materials revealed that the genus comprises various species groups. Some of them include solitary as well as gregarious forms. Thus social communities are supposed to have originated independently at least 3 times. Conspicuous differences in behavior in closely allied species are correlated with unusually slight changes in morphological characters. Various cases of sibling species have been ascertained.

Specimens of solitary species are larger in size. In gregarious species individuals show juvenile characters in their prosoma shape. It is assumed that sexual maturity in gregarious <u>Stegodyphus</u> is reached by fener moultings. The biology of hitherto neglected solitary species should be adequately studied in order to achieve a better understanding of the various origins of gregarious behavior.

\*\*\*\*\*\*\*\*\*

Spider web geometry.

LANGER, R.M. CLINICAL RESEARCH CENTER MASSACHUSETTS INSTITUTE OF TECHNOLOGY

My aim is to gather from spider studies, examples where geometrical ideas elucidate general principles of growth, form, behavior, and reproduction. Thus a mesh or web may be viewed as consisting of points (nodes) and lines as in geometry, graph theory, electric circuits and neural networks - to say nothing of chain molecules, polymers, textiles, strings, ... Less abstract is the view of a spider wrapping its prey as the formation of a Moebius strip. This is homologous to a twisted helix and helps understand facts about DNA. The Moebius transformation which I hope to illustrate led Poincaré to the great discovery of automorphic forms. Species replication is an automorphism!

#### \*\*\*\*\*

Spider communities in some Wisconsin prairies and similar habitats.

LISKEN, ANTJE UNIVERSITY OF WISCONSIN-MADISON DEPARTMENT OF ZOOLOGY MADISON, WISCONSIN 53706

£

Spider communities were studied in three prairie sites, two hayfields and one pasture in Wisconsin. Specimens were collected by pitfall trapping and quadrat sampling. The vegetational data were recorded in late May and early June. The number of species and individuals per quadrat and the diversity (Shannon-Weaver index) differed significantly between prairies and other sites. Pitfall-trap data confirm this trend only for one of the sampling sites. The area-species curve for the prairie sites does not follow the predictions of the island biogeography model. Correlations of species richness with "vegetational data and prey-abundance are discussed. The significance of visual vs. vibratory stimuli in the an octurnal capture of fireflies by lycosid spiders.

LIZOTTE, RENEE S. AND ROVNER, JEROME S. OHIO UNIVERSITY DEPARTMENT OF ZOOLOGICAL SCIENCES IRVINE HALL ATHENS, OHIO 45701

We decided to examine the untested assertion of Lloyd (1977) that wolf spiders such as  $\underline{Lycosa}$  rabida rely on visual cues when preying on fireflies. Under controlled conditions in the laboratory, individuals of  $\underline{L}$ . rabida and  $\underline{L}$ . punctulata were exposed to both natural and simulated firefly flashing. The latter was provided by LED's, powered by a pulse generator, that produced either a constant or a patterned light stimulus. We also ran tests to determine if responsiveness is greater to moving light sources vs. the stationary ones used in the above experiments.

We found that the visual stimuli elicited orientation or approach in only 25 percent of the individuals of each species. As to constant vs. flashing lights, in only one of the test series did constant lights elicit somewhat better responses than flash patterns. In regard to moving vs. stationary lights, the former did not yield greater response levels than the latter.

To determine the importance of vibratory cues, we offered crawling fireflies to blinded spiders in both the arena and on living plants. Response levels were 85 and 100 percent respectively. Thus, contrary to Lloyd's assertion, our data suggest that some, perhaps most, predation by wolf spiders on fireflies involves vibratory rather than visual stimuli.

\*\*\*\*\*\*

The	<u>galathea</u> Salticidae).	group	of	Metaphidippus
(wraneae	sercicide /	•		- `~

MADDISON, WAYNE MUSEUM OF COMPARATIVE ZOOLOGY HARVARD UNIVERSITY CAMBRIDGE, MA

The galathea species group, now placed in <u>Metaphidippus</u>, contains more than 30 species of jumping spiders from North and Central America, including the familiar <u>M. galathea</u>, <u>M. protervus</u>, and <u>M. aeneolus</u>. Species in the group are most easily distinguished from one another by the embolus and face markings in males, and by epigynal topography and abdominal markings in females. The group's monophyly is indicated by two projections on the embolus retrolateral to the opening, a ridge just ventral to the tibial apophysis, and long, thickened rims on the epigynal openings. The generic placement of the group is in doubt: the type of <u>Metaphidippus</u> is a long-jawed Costa Rican species unlike our North American "<u>Metaphidippus</u>", sharing apomorphies instead with the genera <u>Messua</u> and <u>Bagheera</u>. The galathea group's closest relatives are not confidently known, though <u>Eris</u> and <u>Nagaina</u> are contenders on the basis of a common form of courtship.

## \*\*\*\*\*\*

Use of setae in egg sac construction in two species of New World <u>Theraphosid</u>

MARSHALL, SAM · UNIVERSITY OF CINCINNATI DEPARTMENT OF BIOLOGICAL SCIENCES, (M.L. #006) CINCINNATI, OHIO 45221

s unidentified species from Puerto Misuali, Ecuador have been observed to incorporate abdominal setae into the egg sac. Setae from the lateral portions of the abdomen are used, in contrast to the posterior setae used in defense. The adaptive significance of this behavior is investigated.

Collar door and trapdoor construction in two Mygalomorph spider families.

MAYO, ANN B. WESTERN CAROLINA UNIVERSITY CULHOWEE, NC 28723

The hypothesis that the collar door is the ancestral entrance construct in the family Antrodiaetidae was tested by comparing the entrance construction of <u>Aliatypus thompsoni</u> and <u>Antrodiaetus unicolor</u>. Descriptions of their entrance construction behaviors and those of a species from each of the ctenizid genera <u>Hebestatis</u> and <u>Ummidia</u> demonstrate a general sequence in construction behavior and show marked similarities in the form and duration of the individual units of these behavioral sequences. Differences in the behaviors include: use of the pedipalps during soil release, placement and repetitions of rim and door molding, placement of silk and the occurrence of door fit testing and bevelling. In the Antrodiaetidae, the great similarity in the construction of their different doors indicates very little genetic change is necessary to evolve one door form from the other and the differences observed do not indicate the direction of the evolution of door form. (paper not presented)

Nest Associates of two species of group-living Stegodyphus (Araneae:Eresidae) in southern Africa.

MEIKLE-GRISWOLD, TERESA AND CHARLES GRISWOLD 50 Brentwood Road Bay Shore, NY 11706

The colony retreats, or nests, of the group-living eresid spiders, <u>Stegodyphus mimosarum</u> Pavesi and <u>Stegodyphus dumicola</u> Pocock, host a complex community of organisms with many types of trophic interactions. Five main classes of nest associates were found in occupied <u>Stegodyphus</u> nests: (1) parasitoids and predators of <u>Stegodyphus</u>; (2) kleptoparasites which steal or share prey items caught in <u>Stegodyphus</u> trap webs; (3) scavengers which feed on nest debris; (4) spiders, insects, and small mammals which use a portion of the nest as a retreat; and (5) predators and parasitoids of all of the above. Some members of classes (1), (2), and (3) have highly specialized behaviors and possibly are obligate associates of group-living <u>Stegodyphus</u> in southern Africa. Three of these will be discussed in detail: (1) <u>Pseudopompilus funereus</u> Arnold (Hymenoptera: Pompilidae), a parasitoid of <u>S. mimosarum</u> and <u>S. dumicola</u>; (2) <u>Archaeodictyna</u> sp. (Araneae: Dictynidae), a kleptoparasite and nest inquiline; and (3) <u>Loryma</u> sp. (Lepidoptera; Pyralidae), a scavenger of old prey items and an opportunistic predator of <u>Stegodyphus</u> egg sacs.

### \*\*\*\*\*\*\*

Nest-site acceptance by the crab spider Misumena vatia.

MORSE, DOUGLASS H. BROWN UNIVERSITY GRADUATE PROGRAM IN ECOLOGY AND EVOLUTIONARY BIOLOGY PROVIDENCE, RI 02912

Postreproductive crab spiders <u>Misumena vatia</u> removed from their nests for up to several hours almost always accept them if returned. This response is not highly (continued) 1988 ANNUAL MEETING New Mexico State University 28-30 June 1988

PREREGISTRATION AND CALL FOR PAPERS ENCLOSED

Please Note - this is the first and only call for papers and registration that will be issued to members. Hosts: Dr. David B. Richman, Dept. Entomology, Plant Pathology & Weed Sciences; and Dr. Marsha Conley, Dept. Biology, New Mexico State University, Las Cruces, New Mexico 88003. Phone (505) 646-3541 (DR), -646-5666 (MC).

Preliminary Schedule:

27 June, registration 4-8 PM; campus housing available. Mixer 7-9 PM

28 June, registration 8-10 AM; contributed paper sessionsmorning and afternoon.

29 June, contributed paper sessions-morning; symposium "Ecology and Behavior of Jumping Spiders"-afternoon Banquet 7-9 PM

30 June, contributed paper sessions-morning and afternoon.

1-2 July, Fieldtrips

Transportation: Las Cruces Municipal Airport is serviced by a regional airline (Mesa Air) with connections to major carriers in Albuquerque and Denver. Free transportation to campus housing will be available to guests arriving by Mesa. Las Cruces is also accessible, via, a reasonably-priced shuttle van (approx. 1 hr. ride) from El Paso International Airport.

Accomodations: Air conditioned housing will be available in NMSU dormitory facilities. A cafeteria and snack bars are available on campus, and there are several cafes and restaurants within walking distance of the campus.

Local: Las Cruces is located in the valley of the Rio Grande, adjacent to the Organ Mts. (elev. >9000 ft) and approximately 50 miles north of of the Mexican border. Historic Old Mesilla, a settlement dating from the 1600's, borders Las Cruces to the west. The area is Chihuahuan Desert and weather in June is hot and dry, with daytime maxima near  $100^{\circ}F$  and night time minima near  $60^{\circ}F$ .

Evening Entertainment: Do you have films that you would like to share with AAS? Please let us know and we will schedule an evening slot.

\* \*

ADVANCE REGISTRATION Deadline 15 April 1988

Namelast	first	middle initial	<u></u> .
	-		
Daytime phone		• • • • • • • • • • • • • • • • • • •	
REGISTRATION FEES	<u>.</u>		·
Regular - \$28		-	\$
Student - \$22			\$
Banquet (29 June), M	exican food buff	et, \$6.50 per pla	te \$
	Please make che	Total ck payable to AAS	·
FIELDTRIP RESERVATIO	NS - payment at	meeting, price in	cludes sack
Fieldtrip 1 (1 July) Mts. (\$7)	lunch and b - USDA Jornada	everages. Experimental Range number of pe	e and Organ rsons
Fieldtrip 2 (2 Ju Lincoln National For	ly) - White San est (\$14)	ds National Monum nümber of pe:	ent and rsons
HOUSING Do you need informat On-campus Housing re	ion on off-campu	s housing?	
rooms (2 single	or @ \$7-16 /	room/night, double room/night, single epend on number o	e occupcy.
for June 26 27	28 29 30, Ju	ly 1 2 3 (circ)	Le dates)
Abstracts show including title, aud abstract, <u>not to</u> audiovisual equipment is for a contributed is to be considered :	thor(s), address <u>exceed 150 wo</u> t will be require paper or invite	ed typed on pla ses of author(s), <u>rds</u> . Please inc ed, and whether d symposium paper ard, please indica	and body of licate what the abstract If paper
-	abstracts, and of Biology,	all prepayment to	Dr. Marsha exico State

. ,

ند. بي مي چ

specific, for they will also accept, with varying frequency, several other stimuli, including nests of conspecifics and certain other species of spiders. Additionally, they respond positively to artificial nests and to <u>Misumena</u> nest silk, but not to unmanipulated leaves similar to those used to construct nests. The tendency to reclaim nests diminishes with increasing time of absence from the nest. These responses may usually permit the spiders to reoccupy their nests if displaced for short distances, as occasionally happens under natural conditions.

\*\*\*\*

Web-monitoring tactics and tracheal development in Uloboridae.

OPELL, BRENT D. DEPARTMENT OF BIOLOGY VIRGINIA TECH BLACKSBURG, VIRGINIA 24061

**1** 

1.2.

Uloborids that spin reduced webs more actively monitor them than those that construct orb-webs. Hyptiotes use both their first and fourth legs to tense their triangle-webs, whereas <u>Miagrammopes</u> rely principally on their first legs to monitor and jerk their irregular webs. Each of these spiders have tracheae that extend into the prosoma, bifurcate, and enter the legs. To determine if the legs responsible for active web-monitoring tactics have more extensive tracheal supplies, I computed the total cross sectional area of the tracheae entering the legs of mature female orb-web and reduced web uloborids and divided each leg's value by the cross sectional area of the tracheal trunks that enter the prosoma.

These indexes reveal no significant differences between the relative tracheal supplies of the orb-weavers Waitkera waitkerensis, Tangaroa beattyi, and Uloborus glomosus. However, the first, third, and fourth legs of <u>Hyptiotes</u> cavatus and the first legs of both Miagrammopes animotus and <u>Miagrammopes</u> pinopus have greater relative tracheal supplies than those of the three orb weaving species. Relative to leg volume, the first and fourth legs of <u>H. cavatus</u> have the greatest and the first legs of Miagrammopes species the next greatest tracheal supplies. When tracheal lengths are considered, these differences in potential oxygen supplies remain. Because these differences are leg-specific and not species-specific, and because uloborids with the most extensive tracheal supplies are found in moist habitats, the observed differences can not be explained as adaptations to reduce respiratory water loss.

\*\*\*\*\*

Population viscosity, colony foundation and altruism: the limits of cooperation in group-founding spiders. ÷

POLLOCK, GREGORY W.K. KELLOGG BIOLOGICAL STATION MICHIGAN STATE UNIVERSITY 3700 GULL LAKE DRIVE HICKORY CORNERS, MI 49060-9516

Kin selection may be broken down into two components: intrafamily (or diluted kin group) and interfamily At emergence an altruism coding allele selection. necessarily declines in frequency within the family (group) after the expression of altruism; only through the differential production of reproductives between families can kin selection act to increase the global 

viscosity, i.e., the regular association of conspecifics from the same parental group, such intermixing is limited. When individuals associate exclusively with same-parental-group-mates intermixing, and hence intergroup competition is precluded. Kin selection is then impossible, leading to the extinction of a 'altruistic' alleles. Colony foundation among mandatory group living, cooperative spiders appears highly viscous; in the case of budding or communally emigrating species they are wholely so. Altruism, if it exists, cannot be due to kin selection is such species. Further, if eusociality is the product of kin selection, social spiders should not exhibit the reproductive division of labor characteristic of the Hymenoptera.

\*\*\*\*\*

Functional responses and switching behavior of Tetragnatha laboriosa (Araneae:Tetragnathidae) and Clubiona pikei (Araneae:Clubionidae) for the corn aphids Rhopalosiphum maidis and R. padi (Homoptera:Aphididae).

PROVENCHER, LOUIS UNIVERSITY OF TENNESSEE GRADUATE PROGRAM IN ECOLOGY KNOXVILLE, TN 37919 CODERRE, DANIELL UNIVERSITE DU QUEBEC AT MONTREAL DEPT. DES SCIENCES BIOLOGIQUES C.P. 8888, SUCC. A MONTREAL, QUEBEC, CANADA 113C 3P8

Laboratory experiments were performed to determine the functional responses and the switching behavior of two dominant spider species of southern Quebec (Canada) corn crops, <u>Tetragnatha laboriosa</u> Hentz and <u>Clubiona</u> pikei Gertsh, for the two aphid species, <u>Rhopalosiphum</u> maidis Fitch and R. padi L.. Each spider species was tested with one, and then with two aphid species at increasing prey density. Switching tests were done by offering the spiders two different ratios of aphid species (1:4 and 4:1). Both spider species showed sigmoid, complex (only <u>C. pikei</u>), dome-shaped and, more rarely, linear functional responses in both the monospecific and bispecific tests. Hence, the capture rates were often density dependent, although inversely density dependent capture rates were obtained at high prey densities. Both spider species consumed disproportionaly more <u>R. maidis</u> than <u>R. padi</u>, whatever the ratio. A greater exploration rate in the experimental spaces by <u>R. maidis</u> could explain the predators' preference. These results suggest that these spiders have the potential for being effective agents of biological control. \*\*\*\*\*\*\*

Centruroides vittatus in south central Nebraska.

RAPP, WILLIAM F. 430 IVY AVENUE CRETE, NE 68333

In the Little Blue River valley of Thayer County there is an island community of the scorpion Centruroides found is located on the high flood plain of the Little Blue River. Field work up stream and down stream from the limestone areas have failed to yield scorpions. Studies of the ecological niches where scorpions have been found indicate that flat pieces of limestone provide the proper ecological niche for the scorpions. The population appears to not exceed 4 per square meter. In questioning farmers who live in the area, they state that scorpions have been present for years. The area where the scorpions are found has no agricultural value and the limestone is not used. Although the population is small there is good reason to believe that the scorpion population will exist for

Preliminary manipulation of morph frequencies of <u>Enoplognatha</u> <u>ovata</u> (Araneae:Theridiidae) in natural populations.

REILLO, PAUL R. AND DAVID H. WISE DEPARTMENT OF BIOLOGICAL SCIENCES UNIVERSITY OF MARYLAND, BALTIMORE COUNTY CAMPUS' . CATONSVILLE, MARYLAND 21228

The theridiid <u>Enoplognatha</u> ovata displays a conspicuous color polymorphism characterized by three distinct phenotypes: (1) <u>lineata</u>, with a creamy yellow opisthosoma; (2) <u>redimita</u>, in which two dorsolateral red stripes are deposited over the <u>lineata</u> pattern; and (3) <u>ovata</u> characterized by a solid red shield that covers most of the dorsal opisthosoma, also deposited and over the <u>lineata</u> pattern. The three phenotypes are controlled by three color alleles ( $C^{\circ}, C^{\circ}, C^{\circ}$ ) at an autosomal locus such that <u>ovata</u>( $C^{\circ}$ ) is dominant to <u>redimita</u>( $C^{\circ}$ ) which is in turn dominant to <u>lineata</u>( $C^{\circ}$ ). Frequencies of the color morphs follow a rank order of <u>lineata</u> redimita <u>ovata</u> within all North American populations we have examined. To date there is no direct evidence of selection on the color phenotypes.

We manipulated phenotypic frequencies of <u>E.</u> ovata in six of eleven local, indigenous populations in Maine in order to investigate. possible fitness differences between red (<u>redimita</u> or <u>ovata</u>) or non-red (<u>lineata</u>) morphs. Natural frequencies of <u>redimita</u> females with egg sacs were either doubled or increased five-fold in the six manipulated populations, while the remaining five populations were left as undisturbed controls. Censusing adult females with egg sacs the following year revealed that <u>redimita</u> frequency declined markedly in perturbed and control plots. Both sets of plots differed significantly from expected frequencies of <u>lineata</u> and <u>redimita</u> assuming Hardy-Weinberg equilibrium.

Although selection against the <u>redimita</u> morph appears to have been demonstrated, immigration into censused areas by <u>lineata</u> spiders could also have produced the decline in <u>redimita</u> frequency. Our studies suggest that morph frequency changes may be caused by migration or selection operating independently or in concert. We outline additional field experiments, in progress, designed to assess the relative contributions of these two processes and thereby further resolve the selective basis of the color polymorphism in <u>E. ovata</u>.

## . ××××××××××

The spider fauna of alfalfa in the United States.

RICHMAN, DAVID B., AND JOHN J. ELLINGTON NEW MEXICO STATE UNIVERSITY DEPARTMENT OF ENTOMOLOGY PLANT PATHOLOGY AND WEED SCIENCE BOX 3BE, LAS CRUCES, NM 88003

A comparison was made between spider faunas of alfalfa from the literature and from our recent studies in New Mexico. We compared known faunas of alfalfa from New York, Virginia and California with the fauna in the Mesilla Valley near Las Cruces. Linyphidae, Thomisidae and Tetragnathidae were abundant at all locations, but Lycosidae seemed to be one of the dominant families in the west in number of individuals. This did not extend to the number of species, and only one species of <u>Pardosa</u> was abundant in both California and New Mexico. In both cases the species was a member of the <u>sternalis</u> species group.

#### \*\*\*\*\*\*\*\*

<del>تين</del> وسکا اه

-10

The effects of female size and parasitoids on teproductive output in Lycosa rabida.

ROBLE, STEVEN INDIANA UNIVERSITY OF PENNSYLVAÑIA INDIANA, PA 15705

GUARISCO, HANK-UNIVERSITY OF KANSAS LAWRENCE, KS 66045

è,

The reproductive biology of the wolf spider Lycosa rabida was studied near Lawrence, Kansas during one field season. Females carried egg sacs or spiderlings during September and October. Clutch size ranged from 40 to 710 and was positively correlated with female body size. Egg sacs were parasitized by the neuropteran <u>Mantispa</u> interrupta and two previously undescribed hymenopterans. The incidence of parasitism varied among study sites, averaging 42% overall. Several egg sacs were infested by more than one species of parasitoid. One record of hyperparasitism also was documented. Parasitoids can significantly reduce the reproductive success of female Lycosa rabida.

#### \*\*\*\*\*\*

Substrate detection in scorpions: the role of the pectines.

ROOT, THOMAS M. MIDDLEBURY COLLEGE MIDDLEBURY, VERMONT 05753

Scorpions select specific sandy substrates for the purposes of burrowing, prey capture and courtship. The means by which this selection is made is not understood, despite numerous studies of these behaviors. Recent evidence suggests that the pectines, paired sensory appendages unique to scorpions, may be capable of discriminating sand textures. We have, studied the role of pectines in sand texture discrimination' with a series of experiments in which animals were allowed to choose different sands. The time spent on each of the sands, and the animals' burrowing activities were noted before and after the pectines were covered. Other experiments examined whether scorpions could differentiate between sands treated with various chemicals, or if their preferences were altered by the presence of other scorpions. We report that scorpions are able to distinguish between similar-textured sands, and that the pectines may act as both mechanoreceptors and chemoreceptors to aid in this discrimination. Supported in part by a Cottrell College Science Grant from The Research Corporation.

# \*\*\*\*\*

General nonresponsiveness of lycosid spiders to mirror-image stimulation.

ROVNER, JEROME S. OHIO UNIVERSITY DEPARTMENT OF ZOOLOGICAL SCIENCES. IRVING HALL ATHENS, OHIO 45701

Male salticids commonly engage in display toward their mirror image, which indicates good acuity and feature recognition mechanisms. Since courtship is elicited in some male lycosids when a second male traverses the field of view, I decided to test members of this family for mirror-image responses.

I examined <u>Schizocosa ocreata</u>, <u>S. saltatrix</u>, <u>Lycosa</u> <u>rabida</u>, and <u>L. punctulata</u>, and expected the first species of each congeneric pair to be more responsive than the second, the former having more use of ornamented appendages and less use of acoustic signals <u>c</u>during display. However, unlike many salticids, none

(continued)

of these lycosids showed orientation or agonistic display toward their mirror image. Almost all the males ignored their mirror image, even in tests with female pheromone triggering courtship. Only occasionally did there occur a possible response to the mirror image. Yet, testing with a moving male in a nearby acoustically isolated cage often elicited orientation and, in many cases, approach and display in males of all four species.

Such data suggest that lycosid spiders must be motionless to visually respond to conspecifics, which probably relates to their sit-and-wait mode of prey capture. Unlike salticids, lycosids probably have little or no ability to analyze retinal input consisting of a moving image against a background image that itself is moving due to the spider's own locomotory activity.

#### \*\*\*\*\*\*\*

Adhesion and proprioception: the functions of various hair types on the legs of spiders.

SEYFARTH, ERNST-AUGUST GRUPPE SINNESPHYSIOLOGIE ZOOLOGISCHES INSTITUT, J.W. GOETHE-UNIVERSITAT SIESMAYERSTR.70 D-6000 FRANKFURT AM MAIN 1 WEST GERMANY

57 7 7

In addition to numerous tactile hairs, ctenids such as <u>Cupiennius salei</u> Keys. (and many other "wandering spiders") have 2 types of specialized cuticular hairs located on opposite ends of the walking legs:

(i) Mechanoreceptive hair sensilla, arranged bilaterally as <u>hair plates</u> near the proximal edges of each coxa, are bent down by the pleural joint membrane when the coxa moves. We describe the fine structure (in cooperation with W. Gnatzy), the electrophysiological response characteristics, and the afferent projection areas of individual hair plate sensilla in the leg ganglia. Our results indicate that these hairs function as proprioceptors and may be involved in the control of posture and locomotion.

(ii) As is well known; <u>scopula hairs</u> on the ventral tarsi are adhesive organs. We recently found that <u>C. salei</u> leaves tiny, "wet" and non-volatile foot-prints when pulled away from clean glass. After the scopulae were treated with organic solvents, the foot-prints did not consistently appear while adhesion was not significantly altered. Other tests with various substrate materials demonstrate that the exact mechanism of tarsal adhesion must be complex: possibly it also involves capillary forces between the tiny cuticular extensions ("endfeet") of the scopula hairs and a thin fluid layer on the substrate, as was first suggested by Homann in 1957.

#### \*\*\*\*\*

## The oldest spiders?

SHEAR, WILLIAM A. HAMPDEN-SYDNEY COLLEGE HAMPDEN-SYDNEY, VA 23943

Two spiders have been reported from the Devonian of Europe. <u>Archaeometa? devonica</u> Stormer comes from Alken an der Mosel. Based on Stormer's photographs and drawings, there seems to be little evidence that this poorly preserved fragment came from any arachnid or even an animal. <u>Palaeocteniza</u> <u>crassipes</u> Hirst is a relatively well-preserved arachnid from the Rhynie Chert of Scotland. Only one specimen is known; intensive restudy of this specimen (using advanced microscopic and restoration techniques) is proceeding. The evidence for its "spiderness" is at best equivocal.

Type specimens of some Carboniferous arachnomorph spiders were recently studied in the British Museum. It is clear that careful preparation and examination will reveal much more information about them. Some reported specimens of Carboniferous mesotheles are (probably) not spiders, but amblypygids.

Mating behavior and functional aspects of the copulatory organs in <u>Dolomedes</u> tenebrosus (Araneae, Pisauridae).

SIERWALD, P. & CODDINGTON, J.A. DEPARTMENT OF ENTOMOLOGY NATIONAL MUSEUM OF NATURAL HISTORY SMITHSONIAN INSTITUTION WASHINGTON, DC 20560

۴

For the first time, copulation in Dolomedes tenebrosus - HENTZ, 1843, was observed. A single copulation was documented on videotape, while observing the behavior in the laboratory. The specimens were placed on a wire mesh. Phase I of the mating consisted of the male's courtship behavior, waving his front legs and stroking the female's legs. In Phase II, the male climed onto the female's dorsum, their bodies parallel but facing in opposite directions, as if anticipating the copulatory position usually used by lycosids and other hunting spiders. During Phase II, the male approached the female's venter about 34 times. Phase III was the copulation itself. The male crawled across the female's right side and onto her venter; the male's orientation was perpendicular to that of the female. This modification of the usual copulatory position of many other hunting spiders is presumably due to the small size of the male in Dolomedes tenebrosus (in most other <u>Dolomedes</u>-species the males are only slightly smaller than the females). The right palp was inserted. During courtship and copulation the female remained nearly motionless. During Phase I, at the first approach of the male, she pulled her legs closer to her body. During Phase II, when the male tried to pass to her ventral side, the female rocked her opisthosoma to faciliate the process. In Phase IV, the female clasped and began to eat the male. At this of the expanded bulb revealed that a heavily sclerotized part of the embolic division fits snugly behind the tibial apophysis and apparently arrested the rotation of the bulb.

#### \*\*\*\*\*\*

Population genetics of solitary and social <u>Anelosimus</u> (Theridiidae).

SMITH, DEBORAH R. MUSEUM OF ZOOLOGY INSECT DIVISION UNIVERSITY OF MICHIGAN ANN ARBOR, MICHIGAN 48109

Genetic variation in solitary and cooperative species of <u>Anelosimus</u> was investigated using starch gel protein electrophoresis to detect polymorphic enzymes. Samples of the cooperative species <u>A. eximius</u> were collected by the author and others from Panama, Ecuador. Surinam, Trinidad and Peru. Samples of a second cooperative species, <u>A. domingo</u>, were collected from Surinam. Samples of a solitary species, <u>A. studiosus</u>, were collected from the southeastern United States, and a second, as yet unidentified solitary species was collected from Surinam. All samples were screened for polymorphisms in a set of 37 enzymes. (continued)

÷11 🛒

The cooperative species were both highly monomorphic. In both species at most 8% of the loci detected were polymorphic in local populations. The solitary species, on the other hand, were highly polymorphic; for example in <u>A. studiosus</u> 56% of loci examined were polymorphic.

<u>A. eximius</u>, which has a large range covering most of tropical South America, shows evidence of population subdivision at two levels. There are fixed differences between populations west of the Andes (Panama and western Ecuador) and populations east of the Andes (eastern Ecuador, Surinam, Trinidad and Peru). There is also evidence of "private alleles" in local populations.

\*\*\*\*\*\*\*

Kaira, Mastophora, and Phoroncidia - a prey capture mechanism symmetry group?

STOWE, M.K. MUSEUM OF COMPARATIVE ZOOLOGY CURRENT ADDRESS: c/o J. REISKIND/DEPT. ZOOLOGY UNIV. OF FLORIDA GAINESVILLE, FLORIDA 32611

Spiders in the araneoid genera <u>Kaira</u>, <u>Mastophora</u>, and <u>Phoroncidia</u> spin simple webs and <u>are highly specialized</u> predators of flies and/or moths. However, prey capture and web form is very different in each genus, and the spiders almost certainly represent independent evolutionary lines. For each genus, I discuss the evidence for attraction of prey by spiders.

#### \*\*\*\*\*\*

Sexual diethism in non-reproductive behaviors of spiders.

SUTER, ROBERT B., GLENN DOYLE, AND LAUREN WALBERER VASSAR COLLEGE POUGHKEEPSIE, NY 12601

Many of the behavioral differences between male and female spiders are directly associated with reproduction, and thus their divergent functions are readily understood. The adult lives of male and female spiders are so different; however, that the sexual diethism in many species is profound and pervades non-reproductive facets of behavior. We report here the beginning of an effort to elucidate some of these non-reproductive diethisms in bowl and doily spiders (<u>Frontinella pyramitela</u>: Araneae, Linyphiidae).

1) Female bowl and doily spiders are about 1.3 times the length and 2.0 times the mass of males. That size dimorphism means that the thermoregulatory behavior (primarily solar orientation) of the males will, at any ambient temperature, be less effective than that of the females. This reduced effectiveness is correlated with males being both less accurate in their orientation to the sun and slower to adopt the orientation posture under conditions in which both sexes eventually thermoregulate. 2) The males' relatively minor caloric requirements (cf. the females' yolk production) are apparently responsible for decreased motivation to capture prey, increased rate of satiation, and virtually non-existent increase in mass during adulthood. 3) That asymmetry in caloric requirements may also be responsible for the divergent responses of the two sexes to novel web-borne vibrational stimuli males flee from such stimuli whereas females approach them. 5 Embryo karyotypes of selected spider species.

TUGMAN, CATHY BIOLOGY DEPARTMENT MIDWESTERN STATE UNIVERSITY WICHITA FALLS, TX 76308-2099

5

Somatic karyotypes of 11 species of spiders were prepared using five day old eggs. Spiders karyotyped included eight species of salticids: <u>Maevia inclemens</u>, <u>Marpissa pikei</u>, <u>Metaphidippus</u> sp., <u>Metaphidippus</u> <u>galathea</u>, <u>Phidippus audax</u>, <u>Phidippus texanus</u>, <u>Platycryptus undatus</u> and <u>Salticus austinensis</u>; one species of Araneidae: <u>Eustala emertoni</u>; one species of Gnaphosidae: <u>Nodocion floridanus</u>; and one species of Theridiidae: <u>Steatoda triangulosa</u>.

\*\*\*\*\*<u>\*</u>\*\*\*

Evidence for risk-sensitive foraging in colonial spiders.

UETZ, GEORGE W. UNIVERSITY OF CINCINNATI DEPARTMENT OF BIOLOGICAL SCIENCES CINCINNATI, OH 45221-0006

Colonial orb-weaving spiders (<u>Metepeira spp.</u>) from Mexico were studied to test predictions of risk-sensitive foraging theory: 1. group foraging increases prey capture/individual, and reduces prey variance; 2. spiders should forage in groups (risk-averse) when the average Level of prey exceeds individual needs, and be solitary (risk-prone) when prey are scarce.

Laboratory and field studies show that group foraging increases capture efficiency and reduces variability in prey captures per individual. In desert/mesquite grassland habitats, where prey availability is low, M. <u>atascadero</u> forage solitarily in most cases. In tropical forest/agriculture sites, where prey are abundant M. incrassata forage in large colonies of thousands of webs. In intermediate habitats, M. spinipes forages solitarily or in groups, depending on prey availability. Over a range of sites with different levels of prey, M. <u>spinipes</u> shifts from a risk-prone to a risk-averse foraging strategy as prey increases. In localized sites of high prey abundance, M. <u>atascadero</u> shows a similar shift.

The influence of risk-sensitivity in foraging is discussed as an alternative explanation for the evolution of colonial behavior in web-building spiders.

# \*\*\*\*

The effects of vegetation structure and fire on a prairie spider community.

WEAVER, JAN C. UNIVERSITY OF MISSOURI COLUMBIA, MO 65211

\_\_\_\_

Previous work had suggested that prairie spider community parameters like numbers, biomass, and diversity indices could be partly explained by the age of the prairie in years since burning. Two possible causes of this effect, change in vegetation structure due to fire, and fire itself, were investigated experimentally at Tucker Prairie, Callaway Co., MO in the summer of 1986. Five 10 m x 10 m plots were laid out on new prairie and burned in March 1986. One plot had monocots removed by clipping, one had dicots removed by clipping, one had litter removed by raking, and two plots were designated as controls. These treatments were repeated on five plots on old prairie, last burned in 1983. Vegetation, microclimate, and spiders were sampled in August 1986. ANOVA indicated (continued)

\*\*\*\*\*\*\*

that variation in monocot height and dicot removal significantly affected spider numbers; variation in dicot height and fire affected mass; and dicot removal affected species richness and Simpson's index of diversity. The dominant species (numbers) changed from <u>Wulfila</u> <u>saltabunda</u> (Anyphaenidae) in new prairie to a <u>lycosid</u> species in old prairie. With one exception fire reduced the number of rare species ( 1/m<sup>-</sup>) by approximately 5 in each treatment. The exception was litter removal where new prairie had seven more rare species than old prairie.

# \*\*\*\*\*\*\*

Life cycle and population dynamics of the fishing spider <u>Dolomedes triton</u> (Araneae:Pisauridae).

ZIMMERMANN, MANFRED DEPT. ENTOMOLOGY UNIVERSITY OF ALBERTA EDMONTON, ALBERTA T6G 2E3 CANADA

E

Đ

As part of a comprehensive study of the biology of <u>Dolomedes triton</u> we explored life cycle and population dynamics of this species in Central Alberta in 1986. We used maximum carapace width of juvenile spiders as an indication of size ("age"). Adults were marked individually with dots of silk colour. The adult population was monitored every third day from May to September, juveniles were sampled in April, July, August, and October.

The seasonal changes of the "age" structure of the juvenile population suggest that <u>Dolomedes</u> triton reaches adulthood in its third summer. <u>Dolomedes</u> triton probably can hibernate in most juvenile stages, and main overwintering sites are still unknown. In the laboratory (T = 25 C, 18L:6D) spiderlings caught from nursery webs developed to adults after 9 to 12 molts (males: 10 to 12).

A total of 143 adults (64 males, 79 females) were marked on the main study pond. Half of the males were marked prior to May 24 whereas more than half of the females emerged after June 1. Male population size peaked by the end of May and dropped off steeply when female density increased from about 5 to 50 females Female population size remained within a week. constant (N 50) during June and dropped to some 20 females by the beginning of July when the first nursery webs were observed. Mean male life span was about 10 days (maximum: 35 days) that of females 30 days (maximum: 81 days). One week after marking (emergence) females became ovigerous, and after a further week they produced an egg sac which was carried around for three weeks. Overall 54 individual females were observed carrying an egg sac, 7 of which produced a second egg sac. On the study pond 38 nursery webs were observed, two of them containing two egg sacs. Egg sac carrying females and nursery webs showed a highly contagious distribution.

Abstracts for the Spider Silk Symposium will be printed in the Spring issue of the newsletter.

#### Nomenclaturé Notice

-2

Opinion 1426 of the International Commission on Zoological Nomenclature (1987, Bulletin of Zoological Nomenclature 44(1):59-60) places the names <u>Argyrodes</u> Simon, 1864 and <u>Robertus</u> O. Pickard-Cambridge, 1897 on the Official List of Generic Names in Zoology. Also <u>argyrodes</u> Walckenaer, 1841 as published in the binomen <u>Linyphia argyrodes</u> (specific name of the type species of <u>Argyrodes</u> Simon, 1864) and <u>neglectus</u> O. Pickard-Cambridge, 1871 as published in the binomen <u>Neriene neglecta</u> (valid name at the time of the ruling for the type species of <u>Robertus</u> O. Pickard-Cambridge, 1879) on the Official List of Specific Names in Zoology. Opinion 1426 also places the names <u>Argyrodes</u> Guenée, 1845 and <u>Ctenium</u> Menge, 1871 on the Official Index of Rejected and Invalid Generic Names in Zoology. Herbert W. Levi

#### \*\*\*\*\*\*

#### AAS Member Profile:

# Steve Skinner


Arachnids' best public relations man may very well be Detroit police officer Steve Skinner. When he's not on duty as an investigative analyst, Steve dedicates a large portion of his time to public education about and photography of spiders. Steve is busy plowing the ground in Detroit area elementary schools where kids whose mothers disapprove of frogs in jars and creepy things in shoeboxes are finding out that knowing about spiders and collecting them is something that intelligent adults can do. Even unreconstructed adult spider smashers have their arachnophobia treated when Steve lectures at evening community education classes, at the Detroit Zoological Society, and the Audubon Society.

It all started when Steve was in northern Michigan doing some nature photography. He followed a strand of spider silk to its producer, made some photos, and when the prints came back he set out to identify that spider. That was in 1973. Since then, Steve has become an AAS member, participated in field research, and now has launched a new interest group of AAS members, the GLAS or Great Lakes Arachnological Society. As Steve tells it, interest grew at the 1987 Harvard meetings among midwestern AAS members for some interim opportunities to gather, do a little collecting, and swap general information.

If you are interested in more information about GLAS contact: Steve Skinner

5200 Neff Detroit, Michigan 48224

\*\*\*\*\*\*



## Field Trip Report 1987 Annual Meeting Brent Opell

The two field trips that followed this year's meeting gave participants an opportunity to visit both coastal and inland habitats. On Friday, 19 June a group of about 45 arachnologists explored the Beaver Brook Reservation, located near Hollis, New-Hampshire. This nature preserve is maintained by the Beaver Brook Association and includes mature forest, meadows, stream and a large pond with adjacent marshy habitat. After spending the morning walking the trails, we gathered for a sack lunch, some of Lorna Levi's brownies, and discussions of the morning's discoveries. Some continued their arachnologs, others collected, and a few slumbered in the sun for several hours before returning to Harvard.

On the following morning, a somewhat smaller group made its way, first by bus and then by ferry, to Martha's Vineyard where we were met by our guide, Tom Chase. We stopped first to explore the beach, salty marsh, and grassland of the island's southern shore. Here, even the most intense spider collectors were persuaded to collect a few ticks. Following lunch and a drive to the west end of the island, a short hike through the forest and scrub of Menemsha Hills brought us to a promontory overlooking Gay Head and the Elizabeth Islands. On the return to Oak Bluffs, our last stop at Martha's Vineyard State Forest provided forest and pond habitats and an opportunity for Fred Coyle and Robb Bennett to demonstrate their expertise in excavating Geolycosa from roadside banks.

# Do You Have A Tip?

Most of us have developed a technique or method of our own involving the growth, collecting, handling, preserving or otherwise dealing with arachnids that might be of interest to other arachnologists. If you have a tip, send it to American Arachnology and it will be included in a future issue of the newsletter.

\*\*\*\*\*

#### Technique for Preserving Large Spiders

A problem frequently encountered when preserving large spiders is that the abdomen ruptures. This can be prevented if the specimen is refrigerated as soon as it is put into alcohol. The refrigeration prevents enzymatic decomposition and bacterial growth during the time the alcohol is penetrating the tissues. In addition to better tissue preservation, this technique seems to cause better retention of the brown and black colors.

> Jim Berry Butler University


## Address Changes

\*\*\*\*\*\*\*

Sierwald, Petra 1010B Royal Palm Way Ft. Pierce, FL 34949

يخب

Vincent, L.S. 22862 Montalvo Road Laguna Niguel, CA 92677



List of 1987 AAS meeting participants in group photo at Harvard University

2. Bill Shear 1. Bruce Firstman 3. Steve Skinner 5. Carrel children 7. Joo-Pil Kim 9. Jan Weaver ll. Bea Vogel 13. Leslie Bishop 15. Yael Lubin 17. Renee Lizotte 19. Sarah Kariko 21. Jackie Palmer 23. Charles Griswold 25. Louis Provencher 27. Marion Fox 29: Mark Stowe 31. Barbara Robinson 33. Elizabeth Straszynski 35. Sonja Scheffer 37. Sam Marshall 39. David Richman 41. Ed Tillinghast 43. Laura Leibensperger 45. John Kochalka 47. Nancy Reagan 49. Janet Rapp 51. J.P. Jass 53. Norman V. Horner 55. Fred Coyle 57. Cassie Aithison 59. Charlie Dondale 61. Graeme Wilson 63. Marty Blasczyk 65. J. Peaslee 66. ?? 67. Richard Bradley 69. Paula Cushing 71. Terry Christenson 73. Edson Smith 75. Gustavo Horminga 77. Scott Larcher 79. Mark Townley 81. R. Langer 83. H.D. Cameron 85. Jim Berry 87. Ron Huff 89. Steve Austad 91. Gary Bernard 93. Edward Silvestri 95. Manfred Zimmermann 97. David Wise 99. Patricia Roble 100. Cay Craig 101. Robb Bennett \*103. J.P. Wojcicki 102. Jon Coddington 104. Paul Reillo

4. Carrel children 6. Louis Sorkin 8. Jim Carrel 10. Robert Breene 12. Takeo Yaginuma 14. Deborah Smith 16. Gregory Pollock 18. Kathleen L. Smith 20. Jerome Rovner 22. Lenny Vincent 24. Edwin Licht 26. Kathy Reid 28. G.B. Edwards 30. Susan Riechert 32. Jon Reiskind 34. Andy Penniman 36. Maggie Hodge 38. Wayne Maddison 40. Mary A. Blackwood 42. Dee Woessner 44. Leticia Aviles 46. Jim Redner 48. David Maddison 50. William Rapp 52. Linda Rayor 54. Cathy Tugman 56. Jacqueline Kovoor 58. Blaine Hebert 60. Daniel Jennings 62. Antje Lisken 64. M. Kraus 68. Petra Sierwald 70. Bob Suter 72. Jeffrey Cohn 74. Graham Head 76. B. Peck 78. Jim Carico 80. Brent Opell -82. Ernst Seyfarth 84. Craig S. Heiber 86. Doug Morse 88. Otto Kraus 90. Bill Eberhard 92. Allen Brady 94. Herb Levi 96. George Uetz 98. Steven Roble

11.15

# 31 August 1987 THE AMERICAN ARACHNOLOGICAL SOCIETY Department of Biology Norman V. Horner, Treasurer Midwestern State University, Wichita Falls, Texas 76308

# FINANCIAL STATEMENT

Balance Brought Forward from 9 June 1987

# DEPOSITS

6-01-87	Interest on C.D.	47.66
6-18-87	Dues (Delayed Deposit)	5.00
6-29-87	Interest on C.D.	49.20
7-06-87	Page chgs	100.00
7-29-87	Interest on C.D.	49.32
8-04-87	Spidera Genera of N.A.	10.00
8-06-87	C.D.	10,000.00
	Back Issues	390.00
		10,651.18

Subtotal

15,232.87

\$ 3,071.71 10,000.00

7,000.00

20,071.71

\$ 4,581.69

# EXPENSES

8-04-87 8-04-87 8-04-87 8-04-87 8-04-87 8-04-87 8-04-87 8-04-87	Returned Check Rovner (postage and supplies) Returned Check Lynchburg College (Jour. exp.) Brent Opell (Newsletter exp.) Dues to BAS Dues to CIDA Dues to ASEA Dues to ASEA Dues to Revue Atach. Parker Square Bank (Int. Cash. Check) Back Issue Refund Parker Square Bank (Int. Cash. Check) Texas Tech Press (Printing Labels)	12.00 40.74 10.00 10.67 371.05 1,715.00 1,999.00 730.00 100.00 4.00 10.00 . 1.00 157.70
8-25-87 8-29-87	Texas Tech Press (Printing Labels) American Arch. Soc. (trans. to Stratton)	157.70 <u>7,000.00</u>
	· · ·	12,161.16


Bank Balance Certificate of Deposit #13290 (6 mo.) Money transferred to Gail Stratton Total Assets

Norman Horner, Treasurer

See Se

NONPHOFIT ORG. U.S.POSTAG ANK E 0 .0 8 5

AMERICAN ARACHNOLOGY DEPARTMENT OF BIOLOGICAL SCIENCES BUTLER UNIVERSITY INDIANAPOLIS, INDIANA 46208 U. S. A.



Wallace, H. K. 1717 NW 23rd Ave., #2D Sycamore Gainesville, FL 32605

•

•